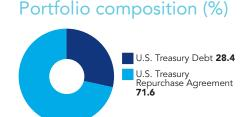
Federated Hermes Trust for U.S. Treasury Obligations

Institutional Shares

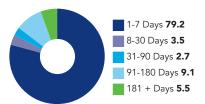
Nasdaq symbol: TTOXX | Cusip number: 60934N799 | Newspaper listing: TrstUSTrOb

in 0073414777 | Newspaper listing. Tistos in Ob



Federated Hermes

Effective maturity schedule (%)



2a-7 liquidity

Daily 91.31% Weekly 99.87%

Weighted average maturity

Weighted average life

60 Days

Product highlights

3/31/24

- Complies with Rule 2a-7 definition of a government money market fund.
- Not subject to liquidity fees.
- Pursues stability of principal and current income consistent with stability of principal.
- Invests primarily in short-term U.S. Treasury securities and repurchase agreements collateralized by U.S. Treasury securities for higher yield potential than a Treasuryexclusive portfolio.
- Holds AAAm and Aaa-mf ratings from S&P Global Ratings and Moody's, respectively.
- On National Association of Insurance Commissioners (NAIC) List.*

Key investment team

Susan Hill, CFA Deborah A. Cunningham, CFA

Credit ratings

AAAm S&P Global Ratings

Aaa-mf Moody's

NAIC List*

Portfolio assets

\$9.3 billion

Share class statistics

Inception date

11/9/79

Federated Hermes fund number

59

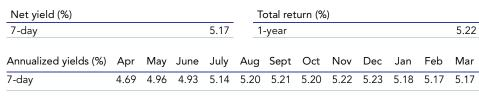
Cut-off times

4:00 p.m. ET — purchases 4:00 p.m. ET — redemptions

Dividends

Declared daily/paid monthly

Fund performance



Performance quoted represents past performance, which is no guarantee of future results. Investment return will vary. An investor's shares, when redeemed, may be worth more or less than the original cost. Current performance may be lower or higher than what is stated. To view performance current to the most recent month-end, contact us or visit FederatedHermes.com/us.

Under the investment advisory contract, the Adviser is required to reimburse/waive the amount, limited to the amount of the management fee, by which the Fund's aggregate annual operating expenses, including the management fee, but excluding interest, taxes, brokerage commissions, expenses of registering and qualifying the Fund and its shares under federal and state laws, expenses of withholding taxes and extraordinary expenses exceed (after voluntary waivers and reimbursements) 0.45% of the Fund's IS class average daily net assets. The Adviser and certain of its affiliates on their own initiative have agreed to waive certain amounts of their respective fees and/or reimburse expenses so that the total annual fund operating expenses (excluding acquired fund fees and expenses, extraordinary expenses, interest expense and proxy related expenses, if any) paid by the Fund's IS class (after the voluntary waivers and/or reimbursements) will not exceed 0.20% (the "Fee Limit") up to but not including the later of (the "Termination Date"): (a) October 1, 2024; or (b) the date of the Fund's next effective Prospectus. While the Adviser and its affiliates currently do not anticipate terminating or increasing these arrangements prior to the Termination Date, these arrangements may only be terminated or the Fee Limit increased prior to the Termination Date with the agreement of the Trustees.

Otherwise, the 7-day yield would have been 5.13% and total return would have been lower.

Total return represents the change in value of an investment after reinvesting all income and capital gains. Yield quotations more closely reflect the current earnings of the fund than the total return quotation.

Prior to April 2, 2024, Rule 2a-7 required that money market funds maintain at least 10% daily liquidity assets and at least 30% weekly liquidity assets. Effective April 2, 2024, the daily and weekly liquid assets thresholds increased to 25% and 50%, respectively. Both requirements are "point of purchase" requirements. Thus, it is possible that money market funds may, at any given time, have liquidity percentages reflecting less than the daily and weekly liquidity asset thresholds. In such circumstances, the portfolio manager will be required to purchase securities to meet the requisite liquidity thresholds prior to purchasing longer-dated securities. Additionally, the SEC requirements for what may be defined as "daily" and "weekly" differs from the standard maturities used in calculating the "Effective Maturity Schedule." Therefore, the percentages in the 2a-7 Liquidity table will generally not equal the amounts shown in the "Effective Maturity Schedule."

*This fund is on the National Association of Insurance Commissioner's list as a NAIC U.S. Government Money Market Fund listing. This designation denotes that the fund meets certain quality and pricing guidelines such as: a rating of AAAm or Aaa-mf by a Nationally Recognized Statistical Rating Organization (NRSRO), maintain a constant NAV \$1.00 at all times, allow a maximum 7 day redemption of proceeds, invest 100% in U.S. government securities. This is subject to an annual review.



Federated Hermes Trust for U.S. Treasury Obligations

Institutional Shares

Portfolio manager commentary

Greatly exaggerated in late 2023, the report of the death of "higher for longer" interest rates turned out to be mistaken in the first guarter of 2024.

Going into the guarter, the markets resisted Federal Reserve expectations for the pace and timing of easing monetary policy. The rate forecast "dot plot" in the December Summary of Economic Projections (SEP) indicated three quarter-point cuts could come later this year; the futures markets called for as many as seven, starting in March. No amount of communications from Fed officials dented this investor enthusiasm, including speeches and appearances by Chair Jerome Powell. But measures of consumer and producer inflation, which had been declining, began to level off and even reverse course slightly, the exuberance faded and markets fell in line. By the time of the Federal Open Market Committee's mid-March meeting, out of which the updated SEP again indicated a likely 75 basis-points worth of cuts in 2024, the markets had conceded. Policymakers kept the target federal funds range at 5.25-5.5% throughout the quarter.

Other factors contributed to the shift in sentiment. One was sentiment itself, as consumers displayed confidence and continued to spend despite the inflation, especially food prices. Economists' opinions on the reasons

varied, but most agreed that the robust employment situation played a key role, due to the time-tested adage that Americans spend if they have a dependable source of income. In this case, the labor shortage not only provided that, but also helped to increase wages—particularly for those changing jobs—and reduce the size of inflation's bite into paychecks.

The strength of the economy, once viewed skeptically by many in the financial sphere, began to convert skeptics into believers that the U.S. might not only avoid a recession, but also even a marked slowdown. This is the scenario that Powell had frequently mentioned as potentially achievable, though the longer the Fed leaves the target range as is, the greater the risk it will end up damaging the economy. For investors, the high rate environment contributed to the continued attractiveness of the preponderance of liquidity products across the industry, including money market funds remaining at historically elevated assets under management.

At the end of the quarter, yields on 1-, 3-, 6- and 12-month U.S. Treasuries were 5.36%, 5.36%, 5.33% and 5.03%, respectively; the 1-, 3-, 6- and 12-month Bloomberg Short-Term Bank Yield Index rates (BSBY) were 5.47%, 5.45%, 5.36% and 5.17%, respectively.

You could lose money by investing in the Fund. Although the Fund seeks to preserve the value of your investment at \$1.00 per share, it cannot guarantee it will do so. An investment in the Fund is not a bank account and is not insured or guaranteed by the Federal Deposit Insurance Company or any other government agency. The Fund's sponsor is not required to reimburse the Fund for losses, and you should not expect that the sponsor will provide financial support to the Fund at any time, including during periods of market stress.

Government money market funds are not required to adopt a liquidity fee framework.

Performance shown is for Institutional Shares. The fund offers additional share classes whose performance will vary due to differences in charges and expenses. Please consult your financial institution regarding your eligibility to purchase these classes.

A word about risk

Fund shares are not guaranteed by the U.S. government.

Current and future portfolio holdings are subject

Definitions

Net yields are based on the average daily income dividend and average net asset value for the 7days ended on the date of calculation. The 7-day net annualized yield is based on the average net income per share for the 7 days ended on the date of calculation and the offering price on that date.

The fund is a managed portfolio and its holdings are subject to change.

The holdings percentages are based on net assets at the close of business on 3/31/24 and may not necessarily reflect adjustments that are routinely made when presenting net assets for formal financial statement purposes.

Weighted average maturity is the mean average of the periods of time remaining until the securities held in the fund's portfolio (a) are scheduled to be repaid, (b) would be repaid upon a demand by the fund or (c) are scheduled to have their interest rate readjusted to reflect current market rates. Securities with adjustable rates payable upon demand are treated as maturing on the earlier of the two dates if their scheduled maturity is 397days or less, and the later of the two dates if their scheduled maturity is more than 397 days. The mean is weighted based on the percentage of the amortized cost of the portfolio invested in each period.

Weighted average life is calculated in the same manner as the Weighted average maturity (WAM), but is based solely on the periods of time remaining until the securities held in the fund's portfolio (a) are scheduled to be repaid or (b) would be repaid upon a demand by the fund without reference to when interest rates of securities within the fund are scheduled to be readjusted.

Repurchase agreements consist of a financial institution selling securities to a fund and agreeing to repurchase them at a mutually agreed upon price and time.

Ratings and rating agencies

Ratings are based on an evaluation of several factors, including credit quality, diversification and maturity of assets in the portfolio, as well as management strength and operational capabilities. A money market fund rated AAAm by S&P Global Ratings is granted after evaluating a number of factors, including credit quality, market price, exposure and management. Money market funds rated Aaa-mf by Moody's are judged to be of an investment quality similar to Aaa-rated fixed income obligations, that is, they are judged to be of the best quality. For more information on credit ratings, visit spglobal.com and moodys.com.

Ratings are subject to change and do not remove

Credit ratings do not provide assurance against default or other loss of money and can change.