# Federated Hermes Intermediate Municipal Fund

Nasdaq symbol — IS: FIMYX | A: FIMTX

### 3/31/24

## Product highlights

- Pursues current income exempt from federal regular income tax.
- Invests at least a majority of its assets in investment-grade, tax-exempt municipal bonds with a dollar-weighted average portfolio maturity of not less than three years nor more than 10 years.
- Features a track record of more than 35 years.

### Morningstar category

Municipal National Intermediate

#### **Benchmark**

S&P Municipal Bond Intermediate Index

### Key investment team

R.J. Gallo, CFA Ann Ferentino, CFA

### **Fund statistics**

Portfolio assets	\$186.7 m
Number of securities	205
Dividends	Paid monthly
Weighted average effective maturity	5.7 years
Weighted average stated maturity	9.5 years
Weighted average effective duration	5.8 years
Weighted average modified duration	4.7 years
Weighted average bond price	\$105.56
AMT	15.4%

### Top holdings (%)

Illinois State, UT GO Bonds (Series 2020B), 1.8 5.500%, 5/1/2030

New York State Dormitory Authority, (New York State Personal Income Tax Revenue Bond Fund), General Purpose Revenue Bonds (Series 2023A), 5.000%, 3/15/2033

Jefferson County, AL, (Jefferson County, AL Sewer System), Sewer Revenue Warrants (Series 2024), 5.000%, 10/1/2039

1.4

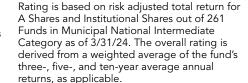
1.4

Invesco Municipal Opportunity Trust, PUTTERs 3a-7 (VMTP 5029), 12/1/2024

New Jersey Turnpike Authority, Turnpike Revenue Bonds (Series 2017G), 4.000%, 1/1/2034

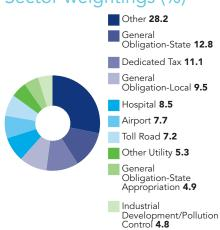
# Overall Morningstar Rating™



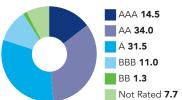


Federated Hermes

# Sector weightings (%)







# Average annual total returns (%)

								Expens	e ratio^		
NAV	Performance inception	Cumulative 3-month	1-year	3-year	5-year	10-year	Since inception	Before waivers	After waivers		
IS	10/2/03	0.24	4.28	0.18	1.83	2.52	3.03	0.76	0.46		
Α	12/26/85	0.18	4.05	-0.05	1.60	2.30	4.23	1.01	0.71		
Bench	mark	-0.24	2.56	-0.09	1.65	2.50	-	-	-		
Maximum offering price											
Α	12/26/85	-4.30	-0.59	-0.05	1.60	2.30	4.23	1.01	0.71		

# Calendar year total returns (%)

### Institutional Shares/NAV

	YTD	2023	2022	2021	2020	2019	2018	2017	2016	2015
NAV	0.24	6.71	-7.32	1.16	4.88	7.18	0.69	4.67	0.40	3.05
Benchmark	-0.24	5.26	-6.47	1.09	5.04	6.92	1.55	4.74	0.16	3.27

Performance quoted represents past performance, which is no guarantee of future results. Investment return and principal value will fluctuate so that an investor's shares, when redeemed, may be worth more or less than their original cost. Current performance may be lower or higher than what is stated. To view performance current to the most recent month-end, and for after-tax returns, contact us or visit FederatedHermes.com/us. Maximum offering price figures reflect the maximum sales charge of 4.5% for A Shares. See the prospectus for other fees and expenses that apply to a continued investment in the fund.

\* The fund's expense ratio is from the most recent prospectus. The expense ratio may reflect voluntary fee waivers and/or expense reimbursements determined by the fund's Advisor and its affiliates. The voluntary waivers and/or reimbursements, if applicable, are in effect up to but not including the later of 8/1/24 or the date of the fund's next effective prospectus.

## **Federated Hermes Intermediate Municipal Fund**

Investors should carefully consider the fund's investment objectives, risks, charges and expenses before investing. To obtain a summary prospectus or prospectus containing this and other information, contact us or visit FederatedHermes.com/us. Please carefully read the summary prospectus or the prospectus before investing.

Past performance is no quarantee of future results.

For information on taxable equivalent yields, visit FederatedHermes.com/us, "Products" section.

Effective at the start of business on July 28, 2022, the former Service Shares were re-designated as new A Shares. For the periods prior to the re-designation, the performance information shown for the A Shares is for the fund's former Service Shares and has not been adjusted, except that it includes A Share sales charges. Previously, the former Institutional Shares had been re-designated as the former Service Shares effective at close of business on December 29, 2017.

Effective at close of business on December 29, 2017, the former Y Shares were re-designated as the new Institutional Shares. The performance for each respective share class was carried over in the noted re-designation.

#### A word about risk

Mutual funds are subject to risks and fluctuate in value.

High-yield, lower-rated securities generally entail greater market, credit/default and liquidity risks, and may be more volatile than investment-grade securities

Bond prices are sensitive to changes in interest rates, and a rise in interest rates can cause a decline in their prices.

Interest income from the fund's investments may be subject to the federal alternative minimum tax (AMT) for individuals, and state and local taxes.

#### **Definitions**

The holdings percentages are based on net assets at the close of business on 3/31/24 and may not necessarily reflect adjustments that are routinely made when presenting net assets for formal financial statement purposes. Because this is a managed portfolio, the investment mix will change.

**Total return** represents the change in value of an investment after reinvesting all income and capital gains. Total return would have been lower in the absence of temporary expense waivers or reimbursements.

Weighted average effective maturity is the average time to maturity of debt securities held in the fund.

Weighted average stated maturity is the stated term or maturity of each portfolio security, multiplied by each such security's market value, divided by the total market value of the fund. The stated term or maturity of a portfolio security is the period remaining until such security's stated maturity date, determined without taking into account the ability of a security to be called at the option of the issuer and by taking into account the ability to put the security at the option of the holder.

Weighted average effective duration (sometimes called "Option-Adjusted Duration") is a measure of a security's price sensitivity to changes in interest rates calculated using a model that recognizes that the probability of a bond being called or remaining outstanding until maturity may vary if market interest rates change, and that makes adjustments based on a bond's embedded options (e.g., call rights, or in the case of a mortgage-backed security, the probability that homeowners will prepay their mortgages), if any, based on the probability that the options will be exercised. A fund's weighted average effective duration will equal the market value weighted average of each bond's effective duration in the fund's portfolio. As with any model, several assumptions are made so the weighted average effective duration of a fund in the Federated Hermes family of funds may not be comparable to other funds outside of the Federated Hermes family of funds. Securities with longer durations are more sensitive to changes in interest rates than securities of shorter durations.

Weighted average modified duration (sometimes called "Weighted Average Duration" or "Duration to Worst") is a measure of a security's price sensitivity to changes in interest rates calculated by assuming that a callable bond will be redeemed on the appropriate call date if the bond is priced to a call date or at maturity if priced to maturity. A fund's weighted average duration will equal the market value weighted average of each bond's weighted average duration in the fund's portfolio. Securities with longer durations are more sensitive to changes in interest rates than securities of shorter durations.

Weighted average bond price - calculated by weighting the price of each bond by its relative size in the portfolio. This number reveals if the manager favors bonds selling at prices above or below face value (discount or premium securities, respectively). A higher number indicates a bias toward premiums. This statistic is expressed as a percentage of par (face) value.

**Alternative Minimum Tax** is a special income tax for high net worth individuals with tax-exempt investments.

**S&P Municipal Bond Intermediate Index** consists of bonds in the S&P Municipal Bond Index with a minimum maturity of 3 years and a maximum maturity of 15 years. The S&P Municipal Bond Index is designed to track fixed-rate tax-free bonds and bonds subject to the alternative minimum tax (AMT). The S&P Municipal Bond Index includes bonds of all quality—from "AAA" to non-rated, including defaulted bonds—and from all sectors of the municipal bond market.

Indexes are unmanaged and cannot be invested in directly.

### Ratings and rating agencies

Morningstar Category identifies funds based on their actual investment styles as measured by their underlying portfolio holdings over the past three years. If the fund is less than three years old, the category is based on the life of the fund. ©2024 Morningstar, Inc. All Rights Reserved. The information contained herein: (1) is proprietary to Morningstar; (2) may not be copied or distributed; and (3) is not warranted to be accurate, complete or timely. Neither Morningstar nor its content providers are responsible for any damages or losses arising from any use of this information. Past performance is no quarantee of future results.

The Morningstar Rating  $^{\text{TM}}$  for funds, or "star rating", is calculated for managed products (including mutual funds, variable annuity and variable life subaccounts, exchange-traded funds, closed-end funds, and separate accounts) with at least a three-year history. Exchange-traded funds and open-ended mutual funds are considered a single population for comparative purposes. It is calculated based on a Morningstar Risk-Adjusted Return measure that accounts for variation in a managed product's monthly excess performance, placing more emphasis on downward variations and rewarding consistent performance. The top 10% of products in each product category receive 5 stars, the next 22.5% receive 4 stars, the next 35% receive 3 stars, the next 22.5% receive 2 stars, and the bottom 10% receive 1 star. The Overall Morningstar Rating for a managed product is derived from a weighted average of the performance figures associated with its three-, five-, and 10-year (if applicable) Morningstar Rating metrics. The weights are: 100% three-year rating for 36-59 months of total returns, 60% five-year rating/40% three-year rating for 60-119 months of total returns, and 50% 10-year rating/30% five-year rating/20% three-year rating for 120 or more months of total returns. While the 10-year overall star rating formula seems to give the most weight to the 10-year period, the most recent three-year period actually has the greatest impact because it is included in all three rating periods. Ratings do not take sales charges into account. Federated Hermes Intermediate Municipal Fund was rated against the following numbers of U.S.domiciled Municipal National Intermediate funds over the following time periods. Ratings are for A and Institutional Shares; other classes may have different performance characteristics. For the 3-, 5- and 10-year periods ended 3/31/24, the fund's A Shares received 3, 3 and 3 stars and the fund's Institutional Shares received 4, 4 and 4 stars, and was rated among 261, 238 and 177 funds, respectively. Past performance is no quarantee of future results.

\*\* The ratings agencies that provided the ratings are S&P Global Ratings, Moody's and Fitch. When ratings vary, the highest rating is used. Credit ratings of A or better are considered to be high credit quality; credit ratings of BBB are good credit quality and the lowest category of investment grade; credit ratings BB and below are lower-rated securities ("junk bonds"); and credit ratings of CCC or below have high default risk. The credit quality breakdown does not give effect to the impact of any credit derivative investments made by the fund.