Federated Hermes International Growth Fund

Federated Hermes

Nasdaq symbol — R6: REIGX | IS: PIGDX

3/31/24

Product highlights

- Seeks long-term capital appreciation.
- Invests primarily in equity securities that are tied economically to countries throughout the world in developed, developing and emerging markets.
- May invest in companies of any capitalization.
- Employs an active trading approach along with a portfolio construction process that results in a diversified portfolio that is flexible to market conditions.
- Pursues companies with robust and sustainable earnings growth rates, highquality balance sheets and management teams with clearly defined growth strategies.

Morningstar category

Foreign Large Growth

Benchmark

MSCI ACWI ex USA Growth Index

Key investment team

Martin Schulz Calvin Zhang

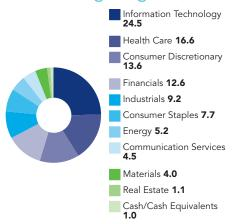
Fund statistics

Portfolio assets	\$703.7 m
Number of securities	79
Dividends	Paid annually
Portfolio beta (Source: Rolling 3 Yr Performance Attribution vs MSCI ACWI ex USA Growth Index)	1.08
Weighted median P/E (NTM)	27.3x
Weighted median P/E (LTM)	35.6x
Weighted median market cap	\$41.1 b
Weighted median price/book	5.8x

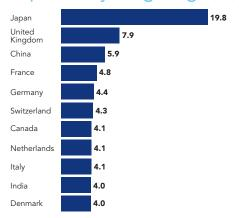
Top holdings (%)

rep neranige (/e/	
Novo Nordisk A/S - ADR, Denmark	4.0
ASML Holding N.V ADR, Netherlands	3.4
MercadoLibre, Inc., Argentina	2.7
NU Holdings Ltd., Brazil	2.7
Tencent Holdings Ltd., China	2.7
AstraZeneca Group PLC, ADR, United Kingdom	2.6
Disco Corp., Japan	2.5
Daiichi Sankyo Co. Ltd., <i>Japan</i>	2.2
Resona Holdings, Inc., Japan	2.1
SAP SE - ADR, Germany	2.1

Sector weightings (%)



Top country weightings (%)



Average annual total returns (%)

Performance shown is before tax.

							Expense ratio*	
NAV	Performance inception	Cumulative 3-month	1-year	3-year	5-year	Since inception	Before waivers	After waivers
R6	2/29/16	7.08	8.93	-3.69	7.12	9.18	0.90	0.84
IS	2/29/16	7.08	8.85	-3.71	7.11	9.17	0.91	0.85
Benchmark		5.91	11.22	-0.76	6.24	-	-	-

Calendar year total returns (%)

Institutional Shares/NAV

	YTD	2023	2022	2021	2020	2019	2018	2017	2016	2015
NAV	7.08	8.82	-29.44	6.80	43.20	26.96	-13.25	42.38	-	-
Benchmark	5.91	14.03	-23.05	5.10	22.20	27.34	-14.43	32.01	-	-

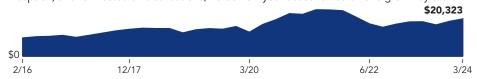
Performance quoted represents past performance, which is no guarantee of future results. Investment return and principal value will fluctuate so that an investor's shares, when redeemed, may be worth more or less than their original cost. Current performance may be lower or higher than what is stated. To view performance current to the most recent month-end, and for after-tax returns, contact us or visit FederatedHermes.com/us.

* The fund's expense ratio is from the most recent prospectus. The expense ratio may reflect voluntary fee waivers and/or expense reimbursements determined by the fund's Advisor and its affiliates. The voluntary waivers and/or reimbursements, if applicable, are in effect up to but not including the later of 9/1/24 or the date of the fund's next effective prospectus.

Federated Hermes International Growth Fund

Growth over time

If you had invested \$10,000 in Institutional Shares on 2/29/16 (month end of the fund's performance inception) and reinvested all distributions, here's how your account would have grown by 3/31/24.



The fund is the successor to the PNC International Growth Fund ("predecessor fund"), a portfolio of PNC Funds, pursuant to a reorganization involving the fund and the predecessor fund on November 15, 2019. Prior to the date of the reorganization, the fund had no investment operations. Accordingly, the performance information, for periods prior to the reorganization is historical information for the predecessor fund. The predecessor fund was managed by the same portfolio management team as the fund, had an identical investment objective and substantially identical strategies, policies, and restrictions.

The fund's R6 Shares commenced operations on August 26, 2021. For the period prior to the commencement of operations of the R6 Shares, the performance information shown is for the fund's Institutional Shares. The performance of the Institutional Shares has not been adjusted to reflect the expenses applicable to the R6 Shares. The performance for the R6 class would be substantially similar to that of the Institutional class over the same period because the classes are invested in the same portfolio of securities and would differ only to the extent the classes do not have the same expenses.

A word about risk

Mutual funds are subject to risks and fluctuate in value.

International investing involves special risks including currency risk, increased volatility, political risks, and differences in auditing and other financial standards. Prices of emerging-market and frontiermarket securities can be significantly more volatile than the prices of securities in developed countries, and currency risk and political risks are accentuated in emerging markets.

Due to their relatively high valuations, growth stocks are typically more volatile than value stocks.

The fund's use of derivative instruments involves risks different from, or possibly greater than, the risks associated with investing directly in securities and other traditional instruments.

Definitions

The holdings percentages are based on net assets at the close of business on 3/31/24 and may not necessarily reflect adjustments that are routinely made when presenting net assets for formal financial statement purposes. Because this is a managed portfolio, the investment mix will change.

Total return represents the change in value of an investment after reinvesting all income and capital gains. Total return would have been lower in the absence of temporary expense waivers or reimbursements.

Growth over time performance is for the fund's Institutional Shares. The fund offers an additional share class whose performance will vary due to differences in charges and expenses.

Beta analyzes the market risk of a fund by showing how responsive the fund is to the market. The beta of the market is 1.00. Accordingly, a fund with a 1.10 beta is expected to perform 10% better than the market in up markets and 10% worse in down markets. Usually the higher betas represent riskier investments.

Weighted median P/E (LTM - latest twelve months) is a ratio comparing share price to earnings per share using data from the previous twelve months.

Weighted median P/E (NTM - next twelve months) in calculating this, individual holdings with values greater than 60 are capped at 60 in accordance with Morningstar's methodology for calculating "weighted Median P/E."

Weighted median market capitalization is the calculation represented by the median market capitalization of the stocks in the portfolio, weighted by the amount of each stock.

Weighted median price/book is a ratio comparing share price to book value or assets minus liabilities.

MSCI ACWI ex USA Growth Index captures large- and mid-cap securities exhibiting overall growth style characteristics across developed (excluding the U.S. and Canada) and emerging market countries.

Indexes are unmanaged and cannot be invested in directly.

Investors should carefully consider the fund's investment objectives, risks, charges and expenses before investing. To obtain a summary prospectus or prospectus containing this and other information, contact us or visit FederatedHermes.com/us. Please carefully read the summary prospectus or the prospectus before investing.

Past performance is no guarantee of future results.

Ratings and rating agencies

Morningstar Category identifies funds based on their actual investment styles as measured by their underlying portfolio holdings over the past three years. If the fund is less than three years old, the category is based on the life of the fund. ©2024 Morningstar, Inc. All Rights Reserved. The information contained herein: (1) is proprietary to Morningstar; (2) may not be copied or distributed; and (3) is not warranted to be accurate, complete or timely. Neither Morningstar nor its content providers are responsible for any damages or losses arising from any use of this information. Past performance is no guarantee of future results.